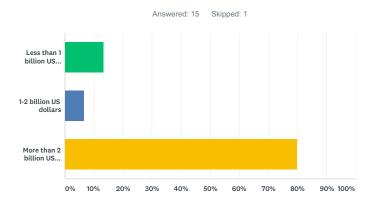
Q1 Please insert the survey code you were given by Covington & Burling (Jenny Green) This code will be used only to assure that each company submits only one response, and to remind companies about submitting the survey. The code key will be maintained only by Covington and Burling (Legal Monitor) and will not be shared with members of the I-PWG.

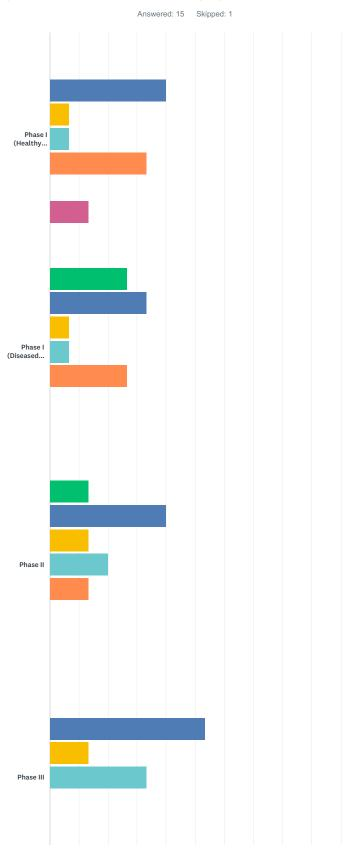
Answered: 16 Skipped: 0

Q2 What were the pharmaceutical R&D expenses of your company in 2008?



ANSWER CHOICES	RESPONSES	
Less than 1 billion US dollars	13.33%	2
1-2 billion US dollars	6.67%	1
More than 2 billion US dollars	80.00%	12
TOTAL		15

Q3 Please indicate how frequently DNA samples are collected in Clinical Trials conducted by your company: Please base your answers on trials initiated and completed since 2003 across several therapeutic areas. Please base your answers on actual data using the following calculation: (# of trials with DNA collection) / (# of trials conducted)



Industry DNA Sampling Phase IV

	<10%	10-49%	50-69%	70-90%	>90%	DO NOT KNOW	NOT APPLICABLE	TOTAL
Phase I (Healthy Volunteers)	0.00%	40.00%	6.67%	6.67%	33.33%	0.00%	13.33%	
, , ,	0	6	1	1	5	0	2	15
Phase I (Diseased Patients)	26.67%	33.33%	6.67%	6.67%	26.67%	0.00%	0.00%	
	4	5	1	1	4	0	0	15
Phase II	13.33%	40.00%	13.33%	20.00%	13.33%	0.00%	0.00%	
	2	6	2	3	2	0	0	15
Phase III	0.00%	53.33%	13.33%	33.33%	0.00%	0.00%	0.00%	
	0	8	2	5	0	0	0	15
Phase IV	46.67%	20.00%	6.67%	6.67%	0.00%	6.67%	13.33%	
	7	3	1	1	0	1	2	15

50% 60%

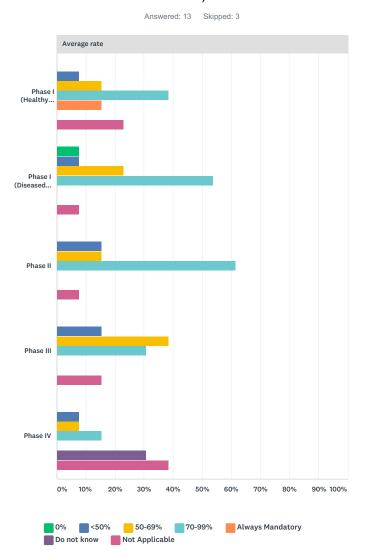
50-69% 70-90% >90% Do not know

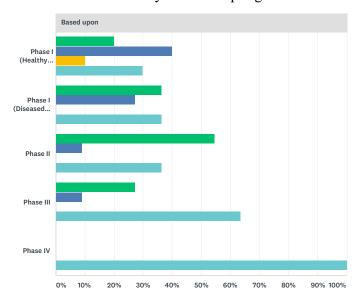
30% 40%

<10% 10-49% Not Applicable

90% 100%

Q4 What is the average rate of DNA sample acquisition for trials with U.S. sites only? Please base your answers on actual data using the following calculation: (# of DNA samples obtained) / (# of subjects enrolled in the trials)





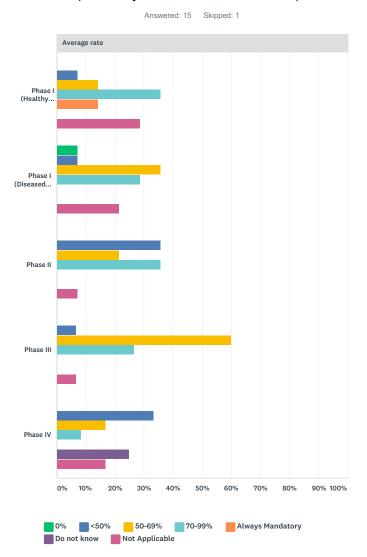
Average rate								
	0%	<50%	50-69%	70-99%	ALWAYS MANDATORY	DO NOT KNOW	NOT APPLICABLE	TOTAL
Phase I (Healthy Volunteers)	0.00%	7.69% 1	15.38% 2	38.46% 5	15.38% 2	0.00%	23.08% 3	13
Phase I (Diseased Patients)	7.69% 1	7.69% 1	23.08%	53.85% 7	0.00% 0	0.00%	7.69% 1	13
Phase II	0.00%	15.38% 2	15.38% 2	61.54% 8	0.00% 0	0.00%	7.69% 1	13
Phase III	0.00%	15.38% 2	38.46% 5	30.77% 4	0.00%	0.00%	15.38% 2	13
Phase IV	0.00%	7.69%	7.69%	15.38%	0.00%	30.77%	38.46%	13

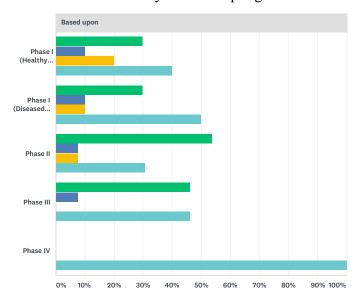
> 50 trials Estimation

8-15 trials 16-50 trials

Based upon					
	8-15 TRIALS	16-50 TRIALS	> 50 TRIALS	ESTIMATION	TOTAL
Phase I (Healthy Volunteers)	20.00%	40.00% 4	10.00% 1	30.00% 3	10
Phase I (Diseased Patients)	36.36% 4	27.27% 3	0.00%	36.36% 4	11
Phase II	54.55% 6	9.09% 1	0.00%	36.36% 4	11
Phase III	27.27% 3	9.09% 1	0.00% 0	63.64% 7	11
Phase IV	0.00% 0	0.00%	0.00%	100.00% 6	6

Q5 What is the average rate of DNA sample acquisition for global trials (i.e., trials with both U.S. + Ex-U.S. sites)? Please base your answers on actual data using the following calculation: (# of DNA samples obtained) / (# of subjects enrolled in the trials)



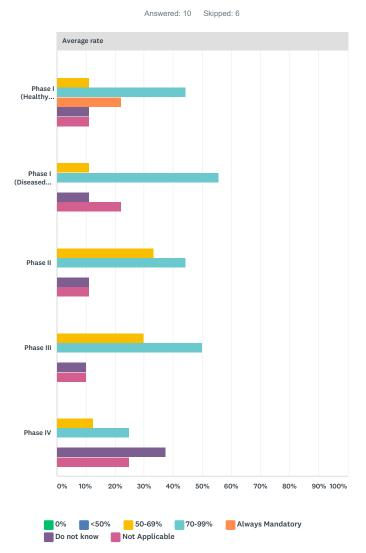


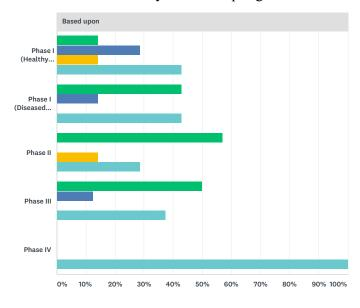
Average rate								
	0%	<50%	50-69%	70-99%	ALWAYS MANDATORY	DO NOT KNOW	NOT APPLICABLE	TOTAL
Phase I (Healthy Volunteers)	0.00%	7.14% 1	14.29% 2	35.71% 5	14.29% 2	0.00%	28.57% 4	14
Phase I (Diseased Patients)	7.14% 1	7.14% 1	35.71% 5	28.57% 4	0.00%	0.00%	21.43% 3	14
Phase II	0.00%	35.71% 5	21.43% 3	35.71% 5	0.00%	0.00%	7.14% 1	14
Phase III	0.00%	6.67% 1	60.00% 9	26.67% 4	0.00%	0.00%	6.67% 1	15
Phase IV	0.00%	33.33%	16.67%	8.33%	0.00%	25.00%	16.67%	12

8-15 trials 16-50 trials > 50 trials Estimation

Based upon					
	8-15 TRIALS	16-50 TRIALS	> 50 TRIALS	ESTIMATION	TOTAL
Phase I (Healthy Volunteers)	30.00% 3	10.00% 1	20.00%	40.00% 4	10
Phase I (Diseased Patients)	30.00% 3	10.00% 1	10.00% 1	50.00% 5	10
Phase II	53.85% 7	7.69% 1	7.69% 1	30.77% 4	13
Phase III	46.15% 6	7.69% 1	0.00%	46.15% 6	13
Phase IV	0.00%	0.00%	0.00%	100.00% 5	5

Q6 For global trials (i.e., trials with both U.S. + Ex-U.S. sites), what percentage of sites participate in DNA sample collection? Please base your answers on actual data using the following calculation: (# of sites with DNA collection) / (# of sites in trial)



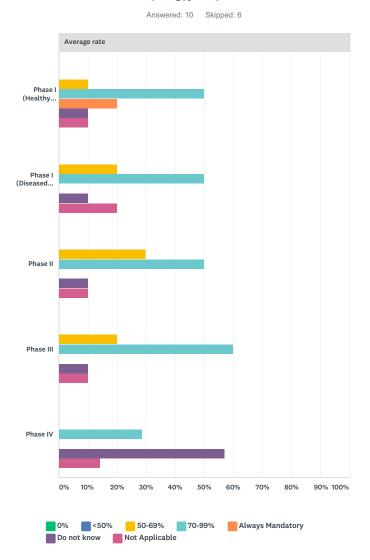


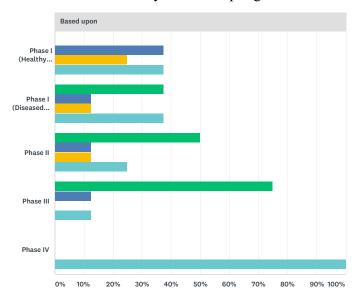
Average rate								
	0%	<50%	50-69%	70-99%	ALWAYS MANDATORY	DO NOT KNOW	NOT APPLICABLE	TOTAL
Phase I (Healthy Volunteers)	0.00%	0.00%	11.11% 1	44.44% 4	22.22% 2	11.11% 1	11.11% 1	9
Phase I (Diseased Patients)	0.00%	0.00%	11.11% 1	55.56% 5	0.00% 0	11.11% 1	22.22% 2	9
Phase II	0.00%	0.00%	33.33% 3	44.44% 4	0.00% 0	11.11% 1	11.11% 1	9
Phase III	0.00%	0.00%	30.00%	50.00% 5	0.00%	10.00% 1	10.00% 1	10
Phase IV	0.00%	0.00%	12.50% 1	25.00% 2	0.00%	37.50% 3	25.00% 2	8

8-15 trials 16-50 trials > 50 trials Estimation

Based upon					
	8-15 TRIALS	16-50 TRIALS	> 50 TRIALS	ESTIMATION	TOTAL
Phase I (Healthy Volunteers)	14.29% 1	28.57% 2	14.29% 1	42.86% 3	7
Phase I (Diseased Patients)	42.86% 3	14.29% 1	0.00%	42.86% 3	7
Phase II	57.14% 4	0.00% 0	14.29% 1	28.57% 2	7
Phase III	50.00% 4	12.50% 1	0.00%	37.50% 3	8
Phase IV	0.00%	0.00%	0.00%	100.00%	3

Q7 Among sites that allow DNA collection in global trials (trials with both U.S. + Ex-U.S. sites), what is the average rate of subject participation in optional DNA sample collection? Please base your answers on actual data using the following calculation: (# of DNA samples obtained) / [(# of subjects in the trial) - (# of subjects from sites that did not allow DNA sampling)] </spann>



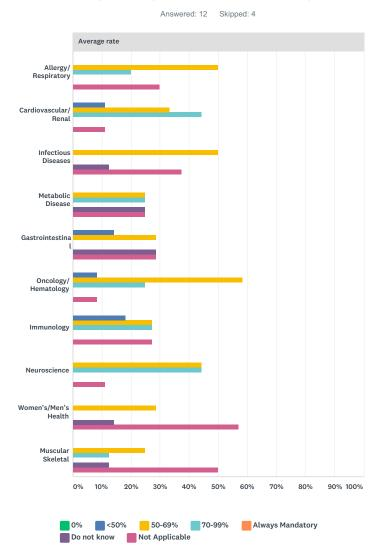


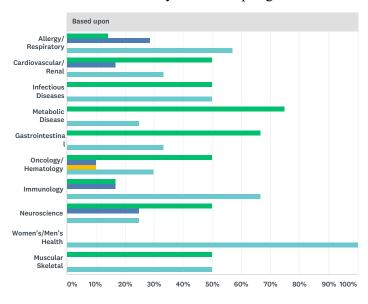
Average rate								
	0%	<50%	50-69%	70-99%	ALWAYS MANDATORY	DO NOT KNOW	NOT APPLICABLE	TOTAL
Phase I (Healthy Volunteers)	0.00%	0.00%	10.00% 1	50.00% 5	20.00%	10.00% 1	10.00% 1	10
Phase I (Diseased Patients)	0.00%	0.00%	20.00%	50.00% 5	0.00%	10.00% 1	20.00%	10
Phase II	0.00%	0.00%	30.00% 3	50.00% 5	0.00%	10.00% 1	10.00% 1	10
Phase III	0.00%	0.00%	20.00%	60.00% 6	0.00%	10.00% 1	10.00% 1	10
Phase IV	0.00%	0.00%	0.00%	28.57%	0.00%	57.14% 4	14.29%	7

8-15 trials 16-50 trials > 50 trials Estimation

Based upon					
	8-15 TRIALS	16-50 TRIALS	> 50 TRIALS	ESTIMATION	TOTAL
Phase I (Healthy Volunteers)	0.00%	37.50% 3	25.00% 2	37.50% 3	8
Phase I (Diseased Patients)	37.50% 3	12.50% 1	12.50% 1	37.50% 3	8
Phase II	50.00% 4	12.50% 1	12.50% 1	25.00% 2	8
Phase III	75.00% 6	12.50% 1	0.00% 0	12.50% 1	8
Phase IV	0.00% 0	0.00% 0	0.00%	100.00% 2	2

Q8 What are the DNA sample collection rates for global trials (U.S. + Ex-U.S.) conducted in the following therapeutic areas? Calculate from trials conducted with diseased patients only Please base your answers on actual data using the following calculation: (# of DNA samples obtained) / (# of subjects enrolled in the trial)



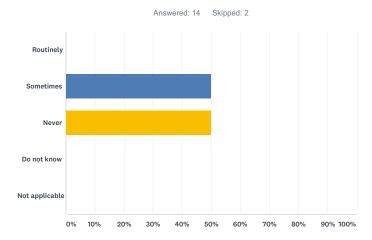


o-15 triats	16-50 triats	> 50 trials	Estimation

Average rate								
	0%	<50%	50-69%	70-99%	ALWAYS MANDATORY	DO NOT KNOW	NOT APPLICABLE	TOTAL
Allergy/ Respiratory	0.00%	0.00%	50.00%	20.00%	0.00%	0.00%	30.00%	
	0	0	5	2	0	0	3	10
Cardiovascular/	0.00%	11.11%	33.33%	44.44%	0.00%	0.00%	11.11%	
Renal	0	1	3	4	0	0	1	9
Infectious Diseases	0.00%	0.00%	50.00%	0.00%	0.00%	12.50%	37.50%	
	0	0	4	0	0	1	3	8
Metabolic Disease	0.00%	0.00%	25.00%	25.00%	0.00%	25.00%	25.00%	
	0	0	2	2	0	2	2	8
Gastrointestinal	0.00%	14.29%	28.57%	0.00%	0.00%	28.57%	28.57%	
	0	1	2	0	0	2	2	7
Oncology/	0.00%	8.33%	58.33%	25.00%	0.00%	0.00%	8.33%	
Hematology	0	1	7	3	0	0	1	12
Immunology	0.00%	18.18%	27.27%	27.27%	0.00%	0.00%	27.27%	
	0	2	3	3	0	0	3	11
Neuroscience	0.00%	0.00%	44.44%	44.44%	0.00%	0.00%	11.11%	
	0	0	4	4	0	0	1	9
Women's/Men's	0.00%	0.00%	28.57%	0.00%	0.00%	14.29%	57.14%	
Health	0	0	2	0	0	1	4	7
Muscular Skeletal	0.00%	0.00%	25.00%	12.50%	0.00%	12.50%	50.00%	
	0	0	2	1	0	1	4	8

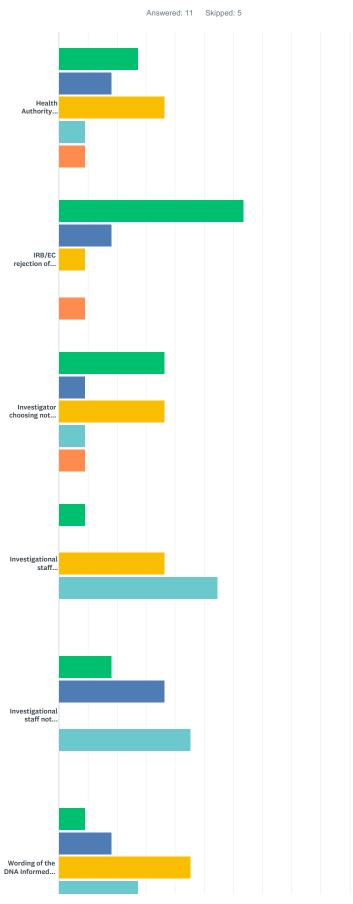
Based upon					
	8-15 TRIALS	16-50 TRIALS	> 50 TRIALS	ESTIMATION	TOTAL
Allergy/ Respiratory	14.29% 1	28.57% 2	0.00%	57.14% 4	7
Cardiovascular/ Renal	50.00% 3	16.67% 1	0.00%	33.33% 2	6
Infectious Diseases	50.00% 2	0.00%	0.00%	50.00% 2	4
Metabolic Disease	75.00% 3	0.00%	0.00%	25.00% 1	4
Gastrointestinal	66.67% 2	0.00%	0.00%	33.33% 1	3
Oncology/ Hematology	50.00% 5	10.00% 1	10.00% 1	30.00%	10
Immunology	16.67% 1	16.67% 1	0.00%	66.67% 4	6
Neuroscience	50.00% 4	25.00% 2	0.00%	25.00% 2	8
Women's/Men's Health	0.00%	0.00%	0.00%	100.00%	2
Muscular Skeletal	50.00% 1	0.00%	0.00%	50.00%	2

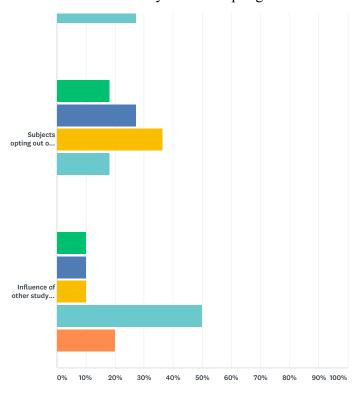
Q9 For trials with optional DNA sampling, does your company consider whether sites allow participation in DNA sampling when selecting sites?



ANSWER CHOICES	RESPONSES	
Routinely	0.00%	0
Sometimes	50.00%	7
Never	50.00%	7
Do not know	0.00%	0
Not applicable	0.00%	0
TOTAL		14

Q10 For studies with low collection rates (<50%), classify by importance what accounts for the missing samples?





	MAJOR	INTERMEDIATE	MINOR	DO NOT KNOW	N/A	TOTAL
Health Authority rejection of DNA sub-study	27.27% 3	18.18% 2	36.36% 4	9.09% 1	9.09% 1	11
IRB/EC rejection of DNA sub-study	63.64% 7	18.18% 2	9.09% 1	0.00%	9.09% 1	11
Investigator choosing not to participate	36.36% 4	9.09% 1	36.36% 4	9.09% 1	9.09% 1	11
Investigational staff discouraging participation in DNA substudy	9.09% 1	0.00%	36.36% 4	54.55% 6	0.00%	11
Investigational staff not encouraging participation in DNA substudy	18.18% 2	36.36% 4	0.00%	45.45% 5	0.00%	11
Wording of the DNA Informed consent (e.g., readability, how procedures are described)	9.09% 1	18.18% 2	45.45% 5	27.27% 3	0.00%	11
Subjects opting out of or not consenting to DNA sub-study	18.18% 2	27.27% 3	36.36% 4	18.18% 2	0.00%	11
Influence of other study participants where consent is given in a group setting	10.00% 1	10.00%	10.00% 1	50.00% 5	20.00%	10

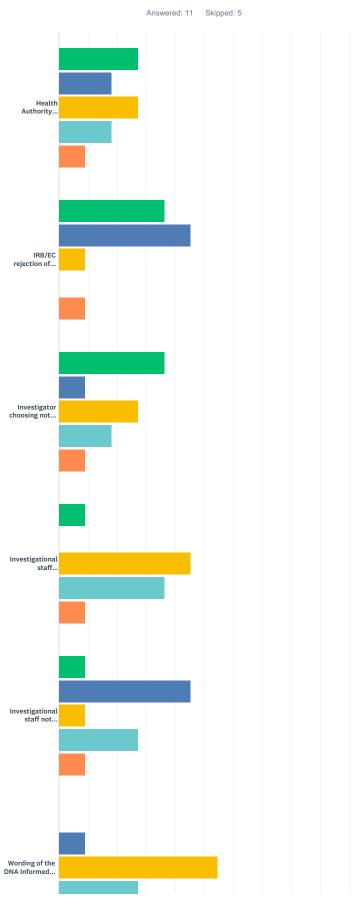
Major Intermediate Minor Do not know N/A

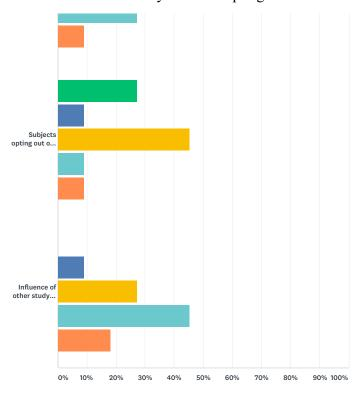
Q11 Regarding your responses to the question above (#10), please elaborate:

Answered: 8 Skipped: 8

ANSWER CHOICES	RESPONSES	
Health Authority rejection of DNA sub-study	62.50%	5
IRB/EC rejection of DNA sub-study	75.00%	6
Investigator choosing not to participate	50.00%	4
Investigational staff discouraging participation in DNA sub-study	50.00%	4
Investigational staff not encouraging participation in DNA sub-study	37.50%	3
Wording of the DNA Informed consent (e.g., readability, how procedures are described)	62.50%	5
Subjects opting out of or not consenting to DNA sub-study	62.50%	5
Influence of other study participants where consent is given in a group setting	62.50%	5

Q12 For studies with intermediate collection rates (50-70%), classify by importance what accounts for the missing samples?





	MAJOR	INTERMEDIATE	MINOR	DO NOT KNOW	N/A	TOTAL
Health Authority rejection of DNA sub-study	27.27% 3	18.18% 2	27.27% 3	18.18% 2	9.09% 1	11
IRB/EC rejection of DNA sub-study	36.36% 4	45.45% 5	9.09% 1	0.00%	9.09% 1	11
Investigator choosing not to participate	36.36% 4	9.09% 1	27.27% 3	18.18% 2	9.09% 1	11
Investigational staff discouraging participation in DNA substudy	9.09% 1	0.00%	45.45% 5	36.36% 4	9.09% 1	11
Investigational staff not encouraging participation in DNA substudy	9.09% 1	45.45% 5	9.09% 1	27.27% 3	9.09% 1	11
Wording of the DNA Informed consent (e.g., readability, how procedures are described)	0.00%	9.09% 1	54.55% 6	27.27% 3	9.09% 1	11
Subjects opting out of or not consenting to DNA sub-study	27.27% 3	9.09% 1	45.45% 5	9.09% 1	9.09% 1	11
Influence of other study participants where consent is given in a group setting	0.00%	9.09% 1	27.27% 3	45.45% 5	18.18% 2	11

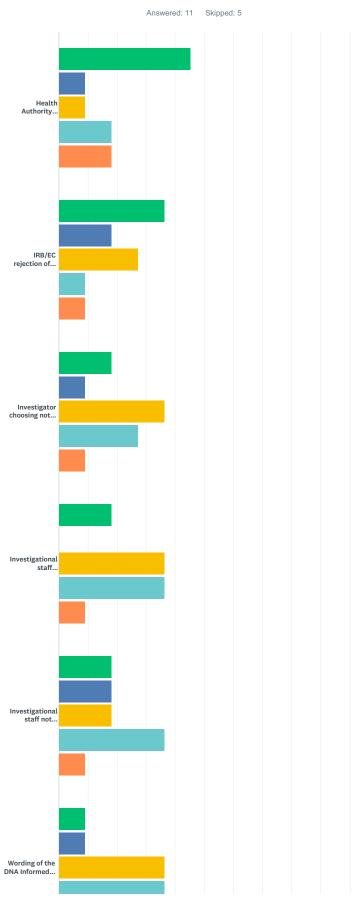
Major Intermediate Minor Do not know N/A

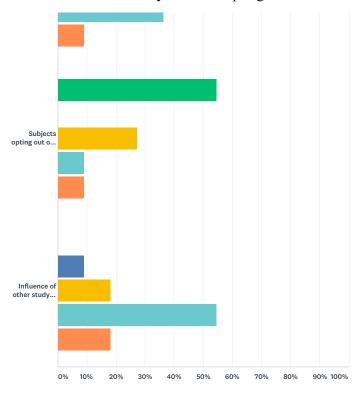
Q13 Regarding your responses to the question above (#12), please elaborate:

Answered: 6 Skipped: 10

ANSWER CHOICES	RESPONSES	
Health Authority rejection of DNA sub-study	83.33%	5
IRB/EC rejection of DNA sub-study	66.67%	4
Investigator choosing not to participate	33.33%	2
Investigational staff discouraging participation in DNA sub-study	33.33%	2
Investigational staff not encouraging participation in DNA sub-study	33.33%	2
Wording of the DNA Informed consent (e.g., readability, how procedures are described)	50.00%	3
Subjects opting out of or not consenting to DNA sub-study	50.00%	3
Influence of other study participants where consent is given in a group setting	16.67%	1

Q14 For studies with high collection rates (>70%), classify by importance what accounts for the missing samples?





	MAJOR	INTERMEDIATE	MINOR	DO NOT KNOW	N/A	TOTAL
Health Authority rejection of DNA sub-study	45.45% 5	9.09% 1	9.09% 1	18.18% 2	18.18% 2	11
IRB/EC rejection of DNA sub-study	36.36% 4	18.18% 2	27.27% 3	9.09% 1	9.09% 1	11
Investigator choosing not to participate	18.18% 2	9.09% 1	36.36% 4	27.27% 3	9.09% 1	11
Investigational staff discouraging participation in DNA substudy	18.18% 2	0.00%	36.36% 4	36.36% 4	9.09% 1	11
Investigational staff not encouraging participation in DNA substudy	18.18% 2	18.18% 2	18.18% 2	36.36% 4	9.09% 1	11
Wording of the DNA Informed consent (e.g., readability, how procedures are described)	9.09% 1	9.09% 1	36.36% 4	36.36% 4	9.09% 1	11
Subjects opting out of or not consenting to DNA sub-study	54.55% 6	0.00%	27.27% 3	9.09% 1	9.09% 1	11
Influence of other study participants where consent is given in a group setting	0.00%	9.09% 1	18.18% 2	54.55% 6	18.18% 2	11

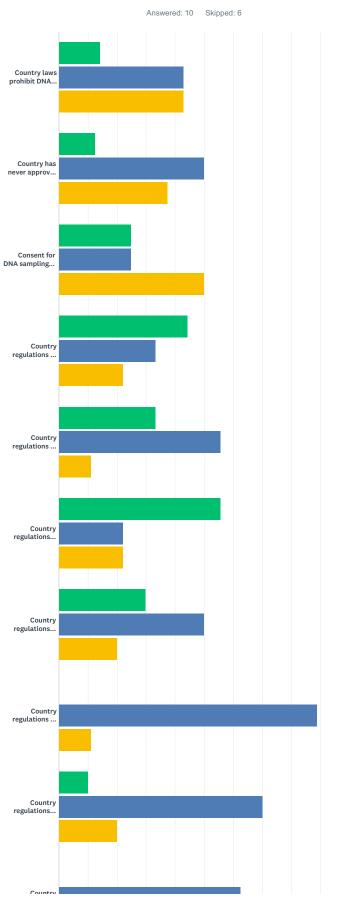
Major Intermediate Minor Do not know N/A

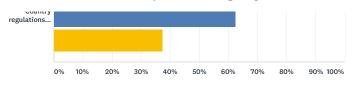
Q15 Regarding your responses to the question above (#14), please elaborate:

Answered: 5 Skipped: 11

ANSWER CHOICES	RESPONSES	
Health Authority rejection of DNA sub-study	60.00%	3
IRB/EC rejection of DNA sub-study	40.00%	2
Investigator choosing not to participate	40.00%	2
Investigational staff discouraging participation in DNA sub-study	20.00%	1
Investigational staff not encouraging participation in DNA sub-study	20.00%	1
Wording of the DNA Informed consent (e.g., readability, how procedures are described)	20.00%	1
Subjects opting out of or not consenting to DNA sub-study	60.00%	3
Influence of other study participants where consent is given in a group setting	0.00%	0

Q16 What are the reasons for a Health Authority (e.g., FDA, EMEA, MHRA, PMDA, Health Canada, etc.) not approving a DNA sub-study?

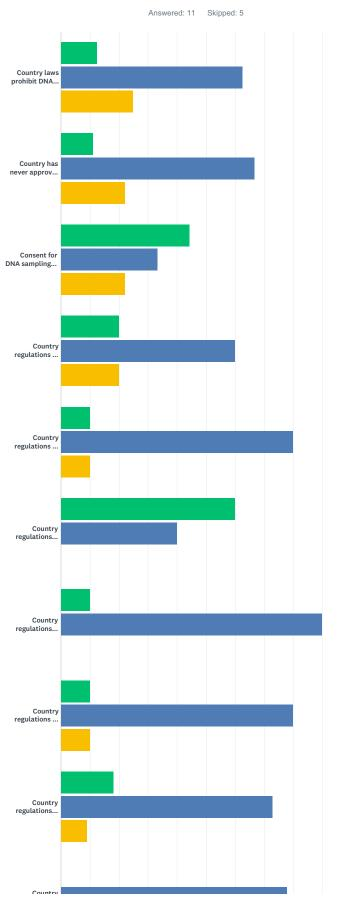


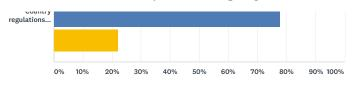


Repeatedly Occasionally Do not know

	REPEATEDLY	OCCASIONALLY	DO NOT KNOW	TOTAL
Country laws prohibit DNA collection	14.29% 1	42.86% 3	42.86% 3	7
Country has never approved DNA sub-study before (i.e., no experience)	12.50% 1	50.00% 4	37.50% 3	8
Consent for DNA sampling does not meet Health Authority standards	25.00% 2	25.00% 2	50.00% 4	8
Country regulations do not permit storage/banking	44.44% 4	33.33% 3	22.22%	9
Country regulations do not permit export	33.33% 3	55.56% 5	11.11% 1	9
Country regulations require a specific research plan (objections to unspecified or exploratory research)	55.56% 5	22.22%	22.22%	9
Country regulations require a separate protocol for the DNA sub-study	30.00% 3	50.00% 5	20.00%	10
Country regulations on genetic testing for diagnostic purposes are confused with genetic research purposes	0.00%	88.89% 8	11.11% 1	9
Country regulations require return of research data	10.00% 1	70.00% 7	20.00%	10
Country regulations require genetic counseling to be provided	0.00%	62.50% 5	37.50% 3	8

Q17 What are the reasons for an IRB/IEC not approving a DNA substudy?





Repeatedly Occasionally Do not know

	REPEATEDLY	OCCASIONALLY	DO NOT KNOW	TOTAL
Country laws prohibit DNA collection	12.50% 1		8	
Country has never approved DNA sub-study before (i.e., no experience)	11.11% 1			9
Consent for DNA sampling does not meet Health Authority standards	44.44% 4			9
Country regulations do not permit storage/banking	20.00%			10
Country regulations do not permit export	10.00%			10
Country regulations require a specific research plan (objections to unspecified or exploratory research)	60.00% 6			10
Country regulations require a separate protocol for the DNA sub-study	10.00% 1			10
Country regulations on genetic testing for diagnostic purposes are confused with genetic research purposes	10.00% 1			10
Country regulations require return of research data	18.18% 2	72.73% 8	9.09% 1	11
Country regulations require genetic counseling to be provided	0.00%	77.78% 7	22.22%	9

Q18 What countries currently have specific hurdles for collection of DNA samples? Please specify first whether a country has typical hurdles for DNA collection and storage (first column of drop-down menus). If the country has typical hurdle, please use the list of hurdles on the right panel, and insert the hurdle number into the drop-down boxes. For each hurdle and country, please specify how often it is encountered. If there are hurdles that are not specified, or countries that are not listed, please use the free-text box at the bottom of the page for additional information. Leave blank boxes (except for the 'Hurdles?' box) whenever you do not have information to add. TIP: you can use the Tab key to navigate between the drop-down boxes, and the up and down arrows to assign values. Use the Shift-Tab combination to move backwards. List of countries A-J:

Answered: 13 Skipped: 3

▲ We're sorry. We cannot display a chart for a question with this many options.

	NO		YES	TOTAL
Argentina		25.00%	75.00%	
3		1	3	
Australia		25.00%	75.00%	
		1	3	
Austria		100.00%	0.00%	
2.1.1				
Belgium		75.00% 3	25.00% 1	
Brazil		0.00%	100.00%	
		0	7	
Canada		100.00%	0.00%	
		4	0	
China		0.00%	100.00%	
N. 11		0	10	
Chile		50.00% 2	50.00%	
Colombia		100.00%	0.00%	
Solombia		2	0.0070	
Costa Rico		33.33%	66.67%	
		1	2	
Czech Rep		75.00%	25.00%	
		3	1	
Denmark		100.00%	0.00%	
		4	0	
inland		33.33% 1	66.67% 2	
- rance		14.29%	85.71%	
Tarice		14.2370	6	
Germany		100.00%	0.00%	
		4	0	
Greece		75.00%	25.00%	
		3	1	
Hong Kong		100.00%	0.00%	
Jungani		66.67%	33.33%	
Hungary		2	33.33%	
celand		0.00%	100.00%	
		0	2	
ndia		0.00%	100.00%	
		0	6	
srael		0.00%	100.00% 5	
· · ·				
taly		25.00% 2	75.00% 6	
Japan		16.67%	83.33%	
		10.07 /0	5	
Hurdle 1				

Argentina	0.00%	100.00% 2	0.00%	0.00%	0.00%	0.00%	0.00%	0.00%	0.00%	0.00%	0.00%	0.00%	0.00%	0.00%	0.00%
Australia	0.00%	0.00% 0	0.00%	0.00%	0.00%	0.00%	0.00%	0.00%	0.00%	0.00%	0.00%	0.00%	0.00% 0	0.00%	0.00%
Austria	0.00%	0.00%	0.00%	0.00%	0.00%	0.00%	0.00%	0.00%	0.00%	0.00%	0.00%	0.00%	0.00%	0.00%	0.00%
Belgium	0.00%	0.00%	0.00%	0.00%	0.00%	0.00%	0.00%	0.00%	0.00%	0.00%	0.00%	0.00%	0.00%	0.00%	0.00%
Brazil	57.14% 4	0.00%	0.00%	0.00%	0.00%	0.00%	14.29% 1	0.00%	0.00%	0.00%	0.00%	0.00%	0.00%	0.00%	0.00%
Canada	0.00%	0.00%	0.00%	0.00%	0.00%	0.00%	0.00%	0.00%	0.00%	0.00%	0.00%	0.00%	100.00% 1	0.00%	0.00%
China	0.00%	0.00%	0.00%	0.00%	0.00%	0.00%	0.00%	0.00%	0.00%	70.00% 7	30.00%	0.00%	0.00%	0.00%	0.00%
Chile	0.00%	50.00% 1	0.00%	0.00%	0.00%	0.00%	0.00%	0.00%	0.00%	0.00%	0.00%	0.00%	0.00%	0.00%	0.00%
Colombia	0.00%	0.00%	0.00%	0.00%	0.00%	0.00%	0.00%	0.00%	0.00%	0.00%	0.00%	0.00%	0.00%	0.00%	0.00%
Costa Rico	100.00% 1	0.00%	0.00%	0.00%	0.00%	0.00%	0.00%	0.00%	0.00%	0.00%	0.00%	0.00%	0.00%	0.00%	0.00%
Czech Rep	0.00%	100.00%	0.00%	0.00%	0.00%	0.00%	0.00%	0.00%	0.00%	0.00%	0.00%	0.00%	0.00%	0.00%	0.00%
Denmark	0.00%	0.00%	0.00%	0.00%	0.00%	0.00%	0.00%	0.00%	0.00%	0.00%	0.00%	0.00%	0.00%	0.00%	0.00%
	0	0	0	0	0	0	0	0	0	0	0	0	0	0	0
Finland	50.00%	0.00%	0.00%	0.00%	0.00%	0.00%	0.00%	0.00%	0.00%	0.00%	0.00%	0.00%	0.00%	0.00%	50.00%
France	25.00% 1	25.00% 1	0.00%	25.00% 1	0.00%	0.00%	0.00%	0.00%	0.00%	0.00%	0.00%	0.00%	0.00%	0.00%	0.00%
Germany	0.00%	0.00%	0.00%	0.00%	0.00%	0.00%	0.00%	0.00%	0.00%	0.00%	0.00%	0.00%	0.00%	0.00%	0.00%
Greece	0.00%	0.00%	0.00%	100.00% 1	0.00%	0.00%	0.00%	0.00%	0.00%	0.00%	0.00%	0.00%	0.00%	0.00%	0.00%
Hong Kong	0.00%	0.00%	0.00%	0.00%	0.00%	0.00%	0.00%	0.00%	0.00%	0.00%	0.00%	0.00%	0.00%	0.00%	0.00%
Hungary	0.00%	0.00%	0.00%	0.00%	0.00%	0.00%	0.00%	0.00%	0.00%	0.00%	0.00%	0.00%	0.00%	0.00%	0.00%
Iceland	0.00%	0.00%	0.00%	0.00%	0.00%	0.00%	0.00%	0.00%	0.00%	50.00% 1	0.00%	0.00%	50.00% 1	0.00%	0.00%
India	0.00%	0.00%	0.00%	0.00%	0.00%	0.00%	0.00%	0.00%	0.00%	0.00%	60.00%	40.00% 2	0.00%	0.00%	0.00%
Israel	0.00%	25.00% 1	0.00%	0.00%	0.00%	0.00%	0.00%	0.00%	0.00%	0.00%	0.00%	25.00% 1	0.00%	0.00%	0.00%
Italy	0.00%	0.00%	0.00%	25.00% 1	0.00%	25.00% 1	0.00%	0.00%	0.00%	0.00%	0.00%	0.00%	0.00%	25.00% 1	0.00%
Japan	0.00%	50.00% 2	0.00%	0.00%	0.00%	50.00% 2	0.00%	0.00%	0.00%	0.00%	0.00%	0.00%	0.00%	0.00%	0.00%

	_	-	-		_		•	•	ŭ	
Encounter										
	ALWAY	rs .		OFTEN		RARELY		TOTAL		
Argentina			0.00%		100.00%		0.00%			
			0		2		0			2
Australia			0.00%		0.00%		100.00%			
			0		0		1			1
Austria			0.00%		0.00%		0.00%			
			0		0		0			0
Belgium			0.00%		0.00%		100.00%			
			0		0		1			1
Brazil			71.43%		28.57%		0.00%			-
			5		2		0			7
Canada			0.00%		0.00%		100.00%			
			0		0					1
China			100.00%		0.00%		0.00%			0
							0			9
Chile			0.00%		100.00%		0.00%			2
Colombia			0.00%		0.00%		0.00%			0
							0			0
Costa Rico			50.00%		50.00%		0.00%			_
			1		1		0			2
Czech Rep			0.00%		0.00%		100.00%			
			0		0		1			1
Denmark			0.00%		0.00%		0.00%			
			0		0		0			0
Finland			0.00%		100.00%		0.00%			
			0		2		0			2

Encounter			ALWAYS	s		OFTEN		RAI	RELY		TOTAL					
Japan	0.00%	0.00%	0.00%	0.00%	0.00%	0.00%	0.00%	0.00%	0.00%	0.00%	0.00%	0.00%	50.00% 1	0.00%	0.00%	0.009
Italy	0.00%	0.00%	0.00%	0.00%	0.00%	0.00%	50.00% 1	0.00%	0.00%	0.00%	0.00%	0.00%	0.00%	0.00%	0.00%	0.009
Israel	0.00%	0.00%	0.00%	100.00% 1	0.00%	0.00%	0.00%	0.00%	0.00%	0.00%	0.00%	0.00%	0.00%	0.00%	0.00%	0.009
India	0.00%	0.00%	0.00%	0.00%	0.00%	0.00%	0.00%	0.00%	0.00%	0.00%	0.00%	0.00%	0.00%	0.00%	0.00%	0.00
Iceland	0.00%	0.00%	0.00%	0.00%	0.00%	0.00%	0.00%	0.00%	0.00%	0.00%	0.00%	0.00%	0.00%	0.00%	0.00%	0.00
Hungary	0.00%	0.00%	0.00%	0.00%	0.00%	0.00%	0.00%	0.00%	0.00%	0.00%	0.00%	0.00%	0.00%	0.00%	0.00%	0.00
Hong Kong	0.00%	0.00%	0.00%	0.00%	0.00%	0.00%	0.00%	0.00%	0.00%	0.00%	0.00%	0.00%	0.00%	0.00%	0.00%	0.00
Greece	0.00%	0.00%	0.00%	0.00%	0.00%	0.00%	0.00%	0.00%	0.00%	0.00%	0.00%	0.00%	0.00%	0.00%	0.00%	0.00
Germany	0.00%	0.00%	0.00%	0.00%	0.00%	0.00%	0.00%	0.00%	0.00%	0.00%	0.00%	0.00%	0.00%	0.00%	0.00%	0.00
France	0.00%	50.00% 1	0.00%	0.00%	0.00%	0.00%	0.00%	0.00%	0.00%	0.00%	50.00% 1	0.00%	0.00%	0.00%	0.00%	0.00
Finland	0.00%	50.00% 1	0.00%	0.00%	0.00%	0.00%	0.00%	0.00%	0.00%	0.00%	50.00% 1	0.00%	0.00%	0.00%	0.00%	0.00
Denmark	0.00%	0.00%	0.00%	0.00%	0.00%	0.00%	0.00%	0.00%	0.00%	0.00%	0.00%	0.00%	0.00%	0.00%	0.00%	0.009
Czech Rep	0.00%	0.00%	0.00%	0.00%	0.00%	0.00%	0.00%	0.00%	0.00%	0.00%	0.00%	0.00%	0.00%	0.00%	0.00%	0.009
Costa Rico	0.00%	0.00%	0.00%	0.00%	0.00%	0.00%	0.00%	0.00%	0.00%	0.00%	0.00%	0.00%	0.00%	0.00%	0.00%	0.009
Colombia	0.00%	0.00%	0.00%	0.00%	0.00%	0.00%	0.00%	0.00%	0.00%	0.00%	0.00%	0.00%	0.00%	0.00%	0.00%	0.009
Chile	0.00%	0.00%	0.00%	0.00%	0.00%	0.00%	0.00%	0.00%	0.00%	0.00%	0.00%	0.00%	0.00%	0.00%	0.00%	0.009
China	0.00%	0.00%	0.00%	0.00%	0.00%	0.00%	0.00%	0.00%	0.00%	0.00%	0.00%	0.00%	0.00%	0.00%	0.00%	0.00
Canada	0.00%	0.00%	0.00%	0.00%	0.00%	0.00%	0.00%	0.00%	0.00%	0.00%	0.00%	0.00%	0.00%	0.00%	0.00%	0.00
Brazil	0.00%	14.29% 1	0.00%	0.00%	0.00%	0.00%	0.00%	0.00%	14.29% 1	0.00%	14.29% 1	14.29% 1	14.29% 1	0.00%	0.00%	0.00
Belgium	0.00%	0.00%	0.00%	0.00%	0.00%	0.00%	0.00%	0.00%	0.00%	0.00%	0.00%	0.00%	0.00%	0.00%	0.00%	0.009
Austria	0.00%	0.00%	0.00%	0.00%	0.00%	0.00%	0.00%	0.00%	0.00%	0.00%	0.00%	0.00%	0.00%	0.00%	0.00%	0.009
Australia	0.00%	0.00%	0.00%	0.00%	0.00%	0.00%	0.00%	0.00%	0.00%	0.00%	0.00%	0.00%	0.00%	0.00%	0.00%	0.009
Argentina	0.00%	0.00%	0.00%	0.00%	0.00%	0.00%	0.00%	0.00%	0.00%	0.00%	100.00% 1	0.00%	0.00%	0.00%	0.00%	0.009
	1	2	3	4	5	6	7	8	9	10	11	12	13	14	15	16
Hurdle 2					0		100.00	4		0.00%			4			
Japan					2		100.00	2		0.00%			5			
Italy					3		40.00	1		20.00%			4			
Israel					5.00%		25.00	1		0.00%			6			
India					2 3.33%		16.67	0		0.00%			2			
Hungary					0.00%		0.00	0		100.00%			1			
Hong Kong					0.00%		0.00	0		0.00%			0			
Greece					1		0.00	0		0.00%			1			
Germany					0.00%		0.00	0		0.00%			0			
France					2		20.00	1		40.00%			5			
_																

Australia	0.00%	0.00%	0.00%	0
Argentina	100.00% 1	0.00%	0.00%	1
	ALWAYS	OFTEN	RARELY	TOTAL
Encounter				

								Г									
Austria					0.00%			0.00%			0.00%			0			
Belgium					0.00%			0.00%			0.00%			0			
Brazil					71.43% 5		2	28.57%			0.00%			7			
Canada					0.00%			0.00%			0.00%			0			
China					0.00%			0.00%			0.00%			0			
Chile					0.00%			0.00%			0.00%			0			
Colombia					0.00%			0.00%			0.00%			0			
Costa Rico					0.00%			0.00%			0.00%			0			
Czech Rep					0.00%			0.00%			0.00%			0			
Denmark					0.00%			0.00%			0.00%			0			
Finland					0.00%		10	00.00%			0.00%			2			
France					50.00%		Ę	50.00%			0.00%			2			
Germany					0.00%			0.00%			0.00%			0			
Greece					0.00%			0.00%			0.00%			0			
Hong Kong	l				0.00%			0.00%			0.00%			0			
Hungary					0.00%			0.00%			0.00%			0			
Iceland					0.00%			0.00%			0.00%			0			
India					0.00%			0.00%			0.00%			0			
Israel					100.00%			0.00%			0.00%			1			
Italy					100.00%			0.00%			0.00%			2			
Japan					0.00%		10	00.00%			0.00%			2			
Hurdle 3	1	2	3	4	5	6	7	8	9	10	11	12	42	44	45	46	17
Argentina	0.00%	0.00%	0.00%	0.00%	0.00%	0.00%	0.00%	0.00%	0.00%	0.00%	0.00%	0.00%	0.00%	0.00%	0.00% 0	0.00% 0	0.00%
Australia	0.00%	0.00%	0.00%	0.00%	0.00%	0.00%	0.00%	0.00%	0.00%	0.00%	0.00%	0.00%	0.00%	0.00%	0.00%	0.00%	0.00%
Austria	0.00%	0.00%	0.00%	0.00%	0.00%	0.00%	0.00%	0.00%	0.00%	0.00%	0.00%	0.00%	0.00%	0.00%	0.00%	0.00%	0.00%
Belgium	0.00%	0.00%	0.00%	0.00%	0.00%	0.00%	0.00%	0.00%	0.00%	0.00%	0.00%	0.00%	0.00%	0.00%	0.00%	0.00%	0.00%
Brazil	0.00%	0.00%	0.00%	0.00%	0.00%	0.00%	0.00%	0.00%	0.00%	0.00%	0.00%	0.00%	0.00%	0.00%	0.00%	0.00%	25.00%
Canada	0.00%	0.00%	0.00%	0.00%	0.00%	0.00%	0.00%	0.00%	0.00%	0.00%	0.00%	0.00%	0.00%	0.00%	0.00%	0.00%	0.00%
China	0.00%	0.00%	0.00%	0.00%	0.00%	0.00%	0.00%	0.00%	0.00%	0.00%	0.00%	0.00%	0.00%	0.00%	0.00%	0.00%	0.00%
Chile	0.00%	0.00%	0.00%	0.00%	0.00%	0.00%	0.00%	0.00%	0.00%	0.00%	0.00%	0.00%	0.00%	0.00%	0.00%	0.00%	0.00%
Colombia	0.00%	0.00%	0.00%	0.00%	0.00%	0.00%	0.00%	0.00%	0.00%	0.00%	0.00%	0.00%	0.00%	0.00%	0.00%	0.00%	0.00%
Costa	0.00%	0.00%	0.00%	0.00%	0.00%	0.00%	0.00%	0.00%	0.00%	0.00%	0.00%	0.00%	0.00%	0.00%	0.00%	0.00%	0.00%
Rico Czech	0.00%	0.00%	0.00%	0.00%	0.00%	0.00%	0.00%	0.00%	0.00%	0.00%	0.00%	0.00%	0.00%	0.00%	0.00%	0.00%	0.009
Rep Denmark	0.00%	0.00%	0.00%	0.00%	0.00%	0.00%	0.00%	0.00%	0.00%	0.00%	0.00%	0.00%	0.00%	0.00%	0.00%	0.00%	0.00%
Finland	0.00%	0.00%	0.00%	0.00%	0.00%	0.00%	0.00%	0.00%	0.00%	0.00%	0.00%	0.00%	0.00%	0.00%	0.00%	0.00%	0.00%
France	0.00%	0.00%	0.00%	0.00%	0.00%	0.00%	0.00%	0.00%	0.00%	0.00%	0.00%	0.00%	0.00%	0.00%	0.00%	0.00%	0.00%
Germany	0.00%	0.00%	0.00%	0.00%	0.00%	0.00%	0.00%	0.00%	0.00%	0.00%	0.00%	0.00%	0.00%	0.00%	0.00%	0.00%	0.00%
	0	0	0	0	0	0	0	0	0	0	0	0	0	0	0	0	(

Greece	0.00%	0.00%	0.00%	0.00%	0.00%	0.00%	0.00%	0.00%	0.00%	0.00%	0.00%	0.00%	0.00%	0.00%	0.00%	0.00%	0.00%
Hong Kong	0.00%	0.00%	0.00%	0.00%	0.00%	0.00%	0.00%	0.00%	0.00%	0.00%	0.00%	0.00%	0.00%	0.00%	0.00%	0.00%	0.00%
Rong	0	0	0	0	0	0	0	0	0	0	0	0	0	0	0	0	
Hungary	0.00%	0.00%	0.00%	0.00%	0.00%	0.00%	0.00%	0.00%	0.00%	0.00%	0.00%	0.00%	0.00%	0.00%	0.00%	0.00%	0.00%
	0	0	0	0	0	0	0	0	0	0	0	0	0	0	0	0	0
Iceland	0.00%	0.00%	0.00%	0.00%	0.00%	0.00%	0.00%	0.00%	0.00%	0.00%	0.00%	0.00%	0.00%	0.00%	0.00%	0.00%	0.00%
	0	0	0	0	0	0	0	0	0	0	0	0	0	0	0	0	0
India	0.00%	0.00%	0.00%	0.00%	0.00%	0.00%	0.00%	0.00%	0.00%	0.00%	0.00%	0.00%	0.00%	0.00%	0.00%	0.00%	0.00%
	0	0	0	0	0	0	0	0	0	0	0	0	0	0	0	0	0
Israel	0.00%	0.00%	0.00%	0.00%	0.00%	0.00%	0.00%	0.00%	0.00%	0.00%	0.00%	0.00%	0.00%	0.00%	0.00%	0.00%	0.00%
	0	0	0	0	0	0	0	0	0	0	0	0	0	0	0	0	0
Italy	0.00%	0.00%	0.00%	0.00%	0.00%	0.00%	0.00%	0.00%	0.00%	0.00%	0.00%	0.00%	0.00%	0.00%	0.00%	0.00%	50.00%
	0	0	0	0	0	0	0	0	0	0	0	0	0	0	0	0	1
Japan	0.00%	0.00%	0.00%	0.00%	0.00%	0.00%	0.00%	0.00%	0.00%	0.00%	0.00%	0.00%	0.00%	0.00%	0.00%	0.00%	0.00%
	0	0	0	0	0	0	0	0	0	0	0	0	0	0	0	0	0

		0		0	-	-	-	0 0		-	
Encounter											
		ALWAYS			OFTEN		RARE	LY		TOTAL	
Argentina			(0.00%		0.00%		0	.00%		
-				0		0			0		0
Australia			(0.00%		0.00%		0	.00%		
				0		0			0		0
Austria			(0.00%		0.00%		0	.00%		
				0		0			0		0
Belgium			(0.00%		0.00%		0	.00%		
				0		0			0		0
Brazil			75	5.00%		25.00%		0	.00%		
				3		1			0		4
Canada			(0.00%		0.00%		0	.00%		
				0		0			0		0
China			(0.00%		0.00%		0	.00%		
				0		0			0		0
Chile			(0.00%		0.00%		0	.00%		
				0		0			0		0
Colombia			(0.00%		0.00%		0	.00%		
				0		0			0		0
Costa Rico			(0.00%		0.00%		0	.00%		
				0		0			0		0
Czech Rep			(0.00%		0.00%		0	.00%		
				0		0			0		0
Denmark			(0.00%		0.00%		0	.00%		
				0		0			0		0
Finland			(0.00%		100.00%		0	.00%		
				0		1			0		1
France			50	0.00%		0.00%		50	.00%		
				1		0			1		2
Germany			(0.00%		0.00%		0	.00%		
				0		0			0		0
Greece			(0.00%		0.00%		0	.00%		_
				0		0			0		0
Hong Kong			(0.00%		0.00%		0	.00%		
				0		0			0		0
Hungary			(0.00%		0.00%		0	.00%		0
				0							
Iceland			(0.00%		0.00%		0	.00%		0
India			(0.00%		0.00%		0	.00%		0
Israel			100	0.00% 1		0.00%		0	.00%		1
Italy			100	0.00%		0.00%		0	.00%		2
Japan			(0.00%		0.00%		0	.00%		0
				U		0			U		U

Q19 List of countries K-V:

Answered: 11 Skipped: 5

$\pmb{\mathbb{A}}$ We're sorry. We cannot display a chart for a question with this many options.

Hurdles?				NO			YES			TOTA						
Malaysia				NO		0.00%	169		100.00%	6	L					
Mexico						50.00%			50.00%			2				
Netherlands						60.00%			40.00%	2 %		4				
New Zealand						66.67%			33.33%	6		5				
Norway						80.00%			20.00%	6		3				
Peru						100.00%				1		5				
Poland						33.33%				0		3				
						1				2		3				
Portugal						66.67%				1		3				
Puerto Rico						100.00%			0.00%	% 0		1				
Russia						40.00%			60.00%	% 3		5				
Singapore						100.00%			0.00%	% 0		2				
South Africa						20.00% 1			80.00%	6 4		5				
Spain						40.00% 2			60.00%	% 3		5				
Sweden						0.00%			100.009	% 4		4				
Switzerland						100.00%			0.00%	% 0		3				
Slovakia						100.00%			0.00%			3				
Taiwan						0.00%			100.009			3				
Thailand						0.00%			100.009	%						
USA						12.50%			87.50%			3				
UK						100.00%			0.00%	7 /⁄ ₆		8				
Ukraine						50.00%			50.00%	6		3				
Venezuela						1 100.00%				1		2				
						1				0		1				
Hurdle 1	1	2	3	4	5	6	7	8	9	10	11	12	13	14	15	
Malaysia	0.00%	0.00%	0.00%	0.00%	0.00%	0.00%	0.00%	0.00%	0.00%	50.00% 1	0.00%	0.00%	50.00% 1	0.00%	0.00%	
Mexico	0.00%	0.00%	0.00%	0.00%	0.00% 0	0.00%	0.00%	0.00%	0.00%	0.00%	50.00% 1	50.00% 1	0.00%	0.00%	0.00%	
Netherlands	0.00%	0.00%	0.00%	0.00%	0.00%	0.00%	0.00%	0.00%	0.00%	0.00%	0.00%	0.00%	0.00%	0.00%	0.00%	
New Zealand	0.00%	0.00%	0.00%	0.00%	100.00%	0.00%	0.00%	0.00%	0.00%	0.00%	0.00%	0.00%	0.00%	0.00%	0.00%	
Norway	0.00%	0.00%	0.00%	0.00%	0.00%	0.00%	0.00%	0.00%	0.00%	0.00%	0.00%	0.00%	0.00%	0.00%	0.00%	
Peru	0.00%	0.00%	0.00%	0.00%	0.00%	0.00%	0.00%	0.00%	0.00%	0.00%	0.00%	0.00%	0.00%	0.00%	0.00%	
Poland	0.00%	50.00%	0.00%	0.00%	0.00%	0.00%	0.00%	0.00%	0.00%	0.00%	0.00%	0.00%	50.00%	0.00%	0.00%	
Portugal	0.00%	0.00%	0.00%	0.00%	0.00%	0.00%	0.00%	0.00%	0.00%	0.00%	0.00%	0.00%	0.00%	0.00%	0.00%	_
Puerto Rico	0.00%	0.00%	0.00%	0.00%	0.00%	0.00%	0.00%	0.00%	0.00%	0.00%	100.00%	0.00%	0.00%	0.00%	0.00%	_
	0	0	0	0	0	0	0	0	0	0	1	0	0	0	0	_

Russia	0.00%	0.00%	0.00%	0.00%	0.00%	0.00%	0.00%	0.00%	0.00%	0.00%	66.67% 2	33.33% 1	0.00%	0.00%	0.00%	(
Singapore	0.00%	0.00%	0.00%	0.00%	0.00%	0.00%	0.00%	0.00%	0.00%	0.00%	0.00%	0.00%	0.00%	0.00%	0.00%	(
South Africa	0.00%	33.33% 1	0.00%	0.00%	0.00%	0.00%	0.00%	0.00%	0.00%	0.00%	0.00%	0.00%	0.00%	0.00%	0.00%	(
Spain	0.00%	0.00%	0.00%	0.00%	0.00%	0.00%	0.00%	0.00%	0.00%	0.00%	33.33% 1	0.00%	0.00%	33.33% 1	0.00%	(
Sweden	0.00%	0.00%	0.00%	0.00%	0.00%	0.00%	0.00%	0.00%	0.00%	0.00%	0.00%	0.00%	0.00%	0.00%	0.00%	(
Switzerland	0.00%	0.00%	0.00%	0.00%	0.00%	0.00%	0.00%	0.00%	0.00%	0.00%	0.00%	0.00%	0.00%	0.00%	0.00%	(
Slovakia	0.00%	0.00%	0.00%	0.00%	0.00%	0.00%	0.00%	0.00%	0.00%	0.00%	0.00%	0.00%	0.00%	0.00%	0.00%	(
Taiwan	0.00%	66.67% 2	0.00%	0.00%	0.00%	0.00%	0.00%	0.00%	0.00%	0.00%	0.00%	0.00%	0.00%	0.00%	0.00%	(
Thailand	0.00%	33.33% 1	0.00%	0.00%	0.00%	33.33% 1	33.33% 1	0.00%	0.00%	0.00%	0.00%	0.00%	0.00%	0.00%	0.00%	(
USA	0.00%	14.29% 1	0.00%	0.00%	0.00%	42.86% 3	14.29% 1	0.00%	0.00%	0.00%	0.00%	0.00%	14.29% 1	0.00%	0.00%	(
UK	0.00%	0.00%	0.00%	0.00%	0.00%	0.00%	0.00%	0.00%	0.00%	0.00%	0.00%	0.00%	0.00%	0.00%	0.00%	(
Ukraine	0.00%	0.00%	0.00%	0.00%	0.00%	0.00%	0.00%	0.00%	0.00%	0.00%	100.00% 1	0.00%	0.00%	0.00%	0.00%	(
Venezuela	0.00%	0.00%	0.00%	0.00%	0.00%	0.00%	0.00%	0.00%	0.00%	0.00%	0.00%	0.00%	0.00%	0.00%	0.00%	(

	0	0	0	0	0	0		0	0	0	0	0	0
Encounter													
			ALWAYS	5	OF	TEN			RARELY			DTAL	
Malaysia				100.00	0% 2		0.00	0 0		0.00%			2
Mexico				100.0	0%		0.00	0%		0.00%			2
Netherlands				50.00)% 1		50.00)% 1		0.00%			2
New Zealand				0.00			0.00	0%		0.00%			0
Norway				100.0			0.00			0.00%	, 0		1
Peru				0.00			0.00			0.00%	, 0		0
Poland				50.00	0%		50.00	0%		0.00%	,		
Portugal				100.0			0.00			0.00%	, 0		2
Puerto Rico				100.0	1 0%		0.00	0		0.00%			1
					1			0		()		1
Russia				100.0	0% 3		0.00	0		0.00%			3
Singapore				0.00	0% 0		0.00	0% 0		0.00%			0
South Africa				0.00	0%		100.00	0% 3		0.00%			3
Spain				66.67	7% 2		0.00	0%		33.33%			3
Sweden				33.33	3%		66.67	7% 2		0.00%			3
Switzerland				0.00			0.00			0.00%	, 0		0
Slovakia				0.00			0.00			0.00%	, 0		0
Taiwan				66.67	7%		33.33	3%		0.00%	, 0		
Thailand				50.00			50.00			0.00%	, 0		3
USA				16.67			16.67			66.67%	,		2
UK				0.00	1 0%		0.00	1		0.00%			6
Ukraine				100.0	0		0.00	0		0.00%)		0
Venezuela				0.00	1		0.00	0		0.00%)		1
				0.00	0		0.00	0		0.00%			0
Hurdle 2	4	0	2	4			7	0	•	10	44	40	40
	1	2	3	4 5		6	7	8	9	10	11	12	13

Malaysia	0.00%	0.00%	0.00%	0.00%	0.00%	0.00%	0.00%	0.00%	0.00%	0.00%	0.00%	0.00%	0.00%	0.00%	0.00%	0.00%
Mexico	0.00%	0.00%	0.00%	0.00%	0.00%	0.00%	0.00%	0.00%	0.00%	0.00%	0.00%	0.00%	0.00%	0.00%	0.00%	0.00%
Netherlands	0.00%	0.00%	0.00%	0.00%	0.00%	0.00%	0.00%	0.00%	0.00%	0.00%	0.00%	0.00%	0.00% 0	0.00%	100.00% 1	0.00%
New Zealand	0.00%	0.00%	0.00%	0.00%	0.00%	0.00%	0.00%	0.00%	0.00%	0.00%	0.00%	0.00%	0.00% 0	0.00%	0.00%	0.00%
Norway	0.00%	0.00%	0.00%	0.00%	0.00%	0.00%	0.00%	0.00%	0.00%	0.00%	0.00%	0.00%	0.00%	0.00%	0.00%	0.00%
Peru	0.00%	0.00%	0.00%	0.00%	0.00%	0.00%	0.00%	0.00%	0.00%	0.00%	0.00%	0.00%	0.00%	0.00%	0.00%	0.00%
Poland	0.00%	0.00%	0.00%	0.00%	0.00%	0.00%	0.00%	0.00%	0.00%	0.00%	0.00%	0.00%	0.00% 0	0.00%	0.00%	0.00%
Portugal	0.00%	0.00%	0.00%	0.00%	0.00%	0.00%	0.00%	0.00%	0.00%	0.00%	0.00%	0.00%	0.00%	0.00%	0.00%	0.00%
Puerto Rico	0.00%	0.00%	0.00%	0.00%	0.00%	0.00%	0.00%	0.00%	0.00%	0.00%	0.00%	0.00%	0.00%	0.00%	0.00%	0.00%
Russia	0.00%	0.00%	0.00%	0.00%	0.00%	0.00%	0.00%	0.00%	0.00%	0.00%	0.00%	0.00%	0.00%	0.00%	0.00%	0.00%
Singapore	0.00%	0.00%	0.00%	0.00%	0.00%	0.00%	0.00%	0.00%	0.00%	0.00%	0.00%	0.00%	0.00%	0.00%	0.00%	0.00%
C 41- A f - i	0.00%	0.00%	0.00%	0.000/	0.00%	0.00%	0.00%	0.00%	0.00%	0.00%	0.00%	0.00%	0.00%	0.00%	0.000/	0.000/
South Africa	0.00%	0.00%	0.00%	0.00%	0.00%	0.00 %	0.00%	0.00%	0.00%	0.00%	0.00 %	0.00 %	0.00%	0.00%	0.00%	0.00%
Spain Spain																
	0.00%	0.00%	0.00%	0.00%	0.00%	0.00%	0.00%	0.00%	0.00%	0.00%	0.00%	0.00%	0.00%	0.00%	0.00%	0.00%
Spain	0.00% 0 100.00%	0.00% 0.00%	0.00% 0.00%	0.00% 0.00%	0.00% 0	0.00% 0.00%	0.00% 0	0.00% 0.00%	0.00% 0	0.00% 0.00%	0.00% 0.00%	0.00% 0.00%	0.00% 0	0.00% 0.00%	0.00% 0.00%	0.00% 0 0.00%
Spain	0.00% 0 100.00% 1 0.00%	0 0.00% 0 0.00% 0	0.00% 0.00% 0.00% 0.00%	0.00% 0.00% 0.00%	0.00% 0.00% 0.00% 0.00%	0.00% 0.00% 0.00% 0.00%	0.00% 0.00% 0.00% 0.00%	0.00% 0.00% 0.00%	0 0.00% 0 0.00% 0	0.00% 0.00% 0.00% 0.00%	0.00% 0.00% 0.00%	0 0.00% 0 0.00% 0	0 0.00% 0 0.00% 0	0.00% 0.00% 0.00% 0.00%	0.00% 0.00% 0.00% 0	0 0.00% 0 0.00% 0
Spain Sweden Switzerland	0 0.00% 0 100.00% 1 0.00% 0	0 0.00% 0 0.00% 0 0.00% 0	0.00% 0.00% 0.00% 0.00%	0 0.00% 0 0.00% 0 0.00% 0	0 0.00% 0 0.00% 0 0.00% 0	0 0.00% 0 0.00% 0 0.00% 0	0 0.00% 0 0.00% 0 0.00% 0									
Spain Sweden Switzerland Slovakia	0 0.00% 0 100.00% 1 0.00% 0 0.00%	0 0.00% 0 0.00% 0 0.00% 0 0.00%	0 0.00% 0 0.00% 0 0.00% 0 0.00%	0 0.00% 0 0.00% 0 0.00% 0 0.00% 0	0 0.00% 0 0.00% 0 0.00% 0 0.00% 0	0 0.00% 0 0.00% 0 0.00% 0 0.00% 0	0 0.00% 0 0.00% 0 0.00% 0 0.00% 0	0 0.00% 0 0.00% 0 0.00% 0 0.00% 0	0 0.00% 0 0.00% 0 0.00% 0 0.00% 0	0 0.00% 0 0.00% 0 0.00% 0 0.00%	0 0.00% 0 0.00% 0 0.00% 0 0.00%	0 0.00% 0 0.00% 0 0.00% 0 0.00%	0 0.00% 0 0.00% 0 0.00% 0 0.00%	0 0.00% 0 0.00% 0 0.00% 0 0.00%	0 0.00% 0 0.00% 0 0.00% 0 0.00%	0 0.00% 0 0.00% 0 0.00% 0 0.00%
Spain Sweden Switzerland Slovakia Taiwan	0 0.00% 0 100.00% 1 0.00% 0 0.00% 0	0 0.00% 0 0.00% 0 0.00% 0 0.00% 0	0 0.00% 0 0.00% 0 0.00% 0 0.00% 0	0 0.00% 0 0.00% 0 0.00% 0 0.00% 0	0 0.00% 0 0.00% 0 0.00% 0 0.00% 0											
Spain Sweden Switzerland Slovakia Taiwan Thailand	0 0.00% 0 100.00% 1 0.00% 0 0.00% 0 0.00% 0	0 0.00% 0 0.00% 0 0.00% 0 0.00% 0 0.00%	0 0.00% 0 0.00% 0 0.00% 0 0.00% 0 0.00% 0	0 0.00% 0 0.00% 0 0.00% 0 0.00% 0 0.00%	0 0.00% 0 0.00% 0 0.00% 0 0.00% 0 100.00% 1	0 0.00% 0 0.00% 0 0.00% 0 0.00% 0 0.00%	0 0.00% 0 0.00% 0 0.00% 0 0.00% 0 0.00%	0 0.00% 0 0.00% 0 0.00% 0 0.00% 0 0.00%								
Spain Sweden Switzerland Slovakia Taiwan Thailand USA	0 0.00% 0 100.00% 1 0.00% 0 0.00% 0 0.00% 0 0.00%	0 0.00% 0 0.00% 0 0.00% 0 0.00% 0 0.00% 0	0 0.00% 0 0.00% 0 0.00% 0 0.00% 0 100.00% 1 50.00%	0 0.00% 0 0.00% 0 0.00% 0 0.00% 0 0.00% 0	0 0.00% 0 0.00% 0 0.00% 0 0.00% 0 0.00% 0	0 0.00% 0 0.00% 0 0.00% 0 0.00% 0 0.00% 0										

	0	0		0	0	0	0	0	0	0	0	0	0	
Encounter														
			ALW	AYS		(OFTEN		RARE	LY		TOTAL		
Malaysia					0.0	0%		0.00%			0.00%			0
Mexico					0.0	0%		0.00%			0.00%			0
Netherlands					0.0	0%		100.00%			0.00%			1
New Zealand					0.0	0%		0.00%			0.00%			0
Norway					0.0	0%		0.00%			0.00%			0
Peru					0.0	0%		0.00%			0.00%			0
Poland					0.0	0%		100.00%			0.00%			1
Portugal					0.0	0%		0.00%			0.00%			0
Puerto Rico					0.0	0%		0.00%			0.00%			0
Russia					0.0	0%		0.00%			0.00%			0
Singapore					0.0	0%		0.00%			0.00%			0
South Africa					0.0	0%		0.00%			0.00%			0
Spain					0.0	0%		0.00%			0.00%			0
Sweden					0.0	0%		100.00%			0.00%			1

					•												
Switzerland					0.00%		(0.00%		0.	00% 0		0				
Slovakia					0.00%		(0.00%		0.	00%		0	_			
Taiwan					100.00%		(0.00%		0.	00%		1				
Thailand					0.00%		10	0.00%		0.	00%		1				
USA					0.00%		(0.00%		100.	00%		2				
UK					0.00%		(0.00%		0.	00%		0				
Ukraine					0.00%		(0.00%		0.	00%		0	-			
Venezuela					0.00%		(0.00%		0.	00%		0	-			
Hurdle 3																	
Malaysia	0.00%	2 0.00%	3 0.00%	4 0.00%	5 0.00%	6 0.00%	7	0.00%	9 0.00%	10 0.00%	11 0.00%	12 0.00%	13 0.00%	14 0.00%	15 0.00%	16 0.00%	17 0.00°
Mexico	0.00%	0.00%	0.00%	0.00%	0.00%	0.00%	0.00%	0.00%	0.00%	0.00%	0.00%	0.00%	0.00%	0.00%	0.00%	0.00%	0.00
Netherlands	0.00%	0.00%	0.00%	0.00%	0.00%	0.00%	0.00%	0.00%	0.00%	0.00%	0.00%	0.00%	0.00%	0.00%	0.00%	0.00%	0.00
	0	0	0	0	0	0	0	0	0	0	0	0	0	0	0	0	
New Zealand	0.00%	0.00%	0.00%	0.00%	0.00%	0.00%	0.00%	0.00%	0.00%	0.00%	0.00%	0.00%	0.00%	0.00%	0.00%	0.00%	0.00
Norway	0.00%	0.00%	0.00%	0.00%	0.00%	0.00%	0.00%	0.00%	0.00%	0.00%	0.00%	0.00%	0.00%	0.00%	0.00%	0.00%	0.00
Peru	0.00%	0.00%	0.00%	0.00%	0.00%	0.00%	0.00%	0.00%	0.00%	0.00%	0.00%	0.00%	0.00%	0.00%	0.00%	0.00%	0.00
Poland	0.00%	0.00%	0.00%	0.00%	0.00%	0.00%	0.00%	0.00%	0.00%	0.00%	0.00%	0.00%	0.00%	0.00%	0.00%	0.00%	0.00
Portugal	0.00%	0.00%	0.00%	0.00%	0.00%	0.00%	0.00%	0.00%	0.00%	0.00%	0.00%	0.00%	0.00%	0.00%	0.00%	0.00%	0.00
Puerto Rico	0.00%	0.00%	0.00%	0.00%	0.00%	0.00%	0.00%	0.00%	0.00%	0.00%	0.00%	0.00%	0.00%	0.00%	0.00%	0.00%	0.00
Russia	0.00%	0.00%	0.00%	0.00%	0.00%	0.00%	0.00%	0.00%	0.00%	0.00%	0.00%	0.00%	0.00%	0.00%	0.00%	0.00%	0.00
Singapore	0.00%	0.00%	0.00%	0.00%	0.00%	0.00%	0.00%	0.00%	0.00%	0.00%	0.00%	0.00%	0.00%	0.00%	0.00%	0.00%	0.00
South Africa	0.00%	0.00%	0.00%	0.00%	0.00%	0.00%	0.00%	0.00%	0.00%	0.00%	0.00%	0.00%	0.00%	0.00%	0.00%	0.00%	0.00
Spain	0.00%	0.00%	0.00%	0.00%	0.00%	0.00%	0.00%	0.00%	0.00%	0.00%	0.00%	0.00%	0.00%	0.00%	0.00%	0.00%	0.00
Sweden	0.00%	0.00%	0.00%	0.00%	0.00%	0.00%	0.00%	0.00%	0.00%	0.00%	0.00%	0.00%	0.00%	0.00%	0.00%	0.00%	0.00
Switzerland	0.00%	0.00%	0.00%	0.00%	0.00%	0.00%	0.00%	0.00%	0.00%	0.00%	0.00%	0.00%	0.00%	0.00%	0.00%	0.00%	0.00
Slovakia	0.00%	0.00%	0.00%	0.00%	0.00%	0.00%	0.00%	0.00%	0.00%	0.00%	0.00%	0.00%	0.00%	0.00%	0.00%	0.00%	0.00
Taiwan	0.00%	0.00%	0.00%	0.00%	0.00%	0.00%	0.00%	0.00%	0.00%	0.00%	0.00%	0.00%	0.00%	0.00%	0.00%	0.00%	0.00
Thailand	0.00%	0.00%	0.00%	0.00%	0.00%	0.00%	0.00%	0.00%	0.00%	0.00%	0.00%	0.00%	0.00%	0.00%	0.00%	0.00%	0.00
USA	0.00%	0.00%	0.00%	0.00%	0.00%	0.00%	0.00%	0.00%	0.00%	0.00%	0.00%	0.00%	0.00%	0.00%	0.00%	0.00%	0.00
UK	0.00%	0.00%	0.00%	0.00%	0.00%	0.00%	0.00%	0.00%	0.00%	0.00%	0.00%	0.00%	0.00%	0.00%	0.00%	0.00%	0.00
Ukraine	0.00%	0.00%	0.00%	0.00%	0.00%	0.00%	0.00%	0.00%	0.00%	0.00%	0.00%	0.00%	0.00%	0.00%	0.00%	0.00%	0.00
Venezuela	0.00%	0.00%	0.00%	0.00%	0.00%	0.00%	0.00%	0.00%	0.00%	0.00%	0.00%	0.00%	0.00%	0.00%	0.00%	0.00%	0.00
Encounter	· ·	0			0					0			0	J	Ū	Ū	
Malaysia			ALWA	YS	0.00%	OFTEN		0.00%	RARELY	0.	00%	OTAL					
Mexico					0.00%		(0.00%		0.	0		0	-			
Netherlands					0.00%			0.00%			0		0	-			
New Zealand					0.00%			0.00%			0		0	_			
					0			0.00%			0		0	-			
Norway					0.00%			0.00%		0.	0		0				

Peru	0.00%	0.00%	0.00%	0
	0	0	0	0
Poland	0.00%	0.00%	0.00%	
	0	0	0	0
Portugal	0.00%	0.00%	0.00%	
	0	0	0	0
Puerto Rico	0.00%	0.00%	0.00%	
	0	0	0	0
Russia	0.00%	0.00%	0.00%	
	0	0	0	0
Singapore	0.00%	0.00%	0.00%	
	0	0	0	0
South Africa	0.00%	0.00%	0.00%	
	0	0	0	0
Spain	0.00%	0.00%	0.00%	
	0	0	0	0
Sweden	0.00%	100.00%	0.00%	
	0	1	0	1
Switzerland	0.00%	0.00%	0.00%	
	0	0	0	0
Slovakia	0.00%	0.00%	0.00%	
	0	0	0	0
Taiwan	0.00%	0.00%	0.00%	
	0	0	0	0
Thailand	0.00%	0.00%	0.00%	
	0	0	0	0
USA	0.00%	0.00%	0.00%	
	0	0	0	0
UK	0.00%	0.00%	0.00%	
	0	0.00%	0.0070	0
Ukraine	0.00%	0.00%	0.00%	
	0	0.00%	0.0070	0
Venezuela	0.00%	0.00%	0.00%	
	0.00%	0.0070	0.0070	0